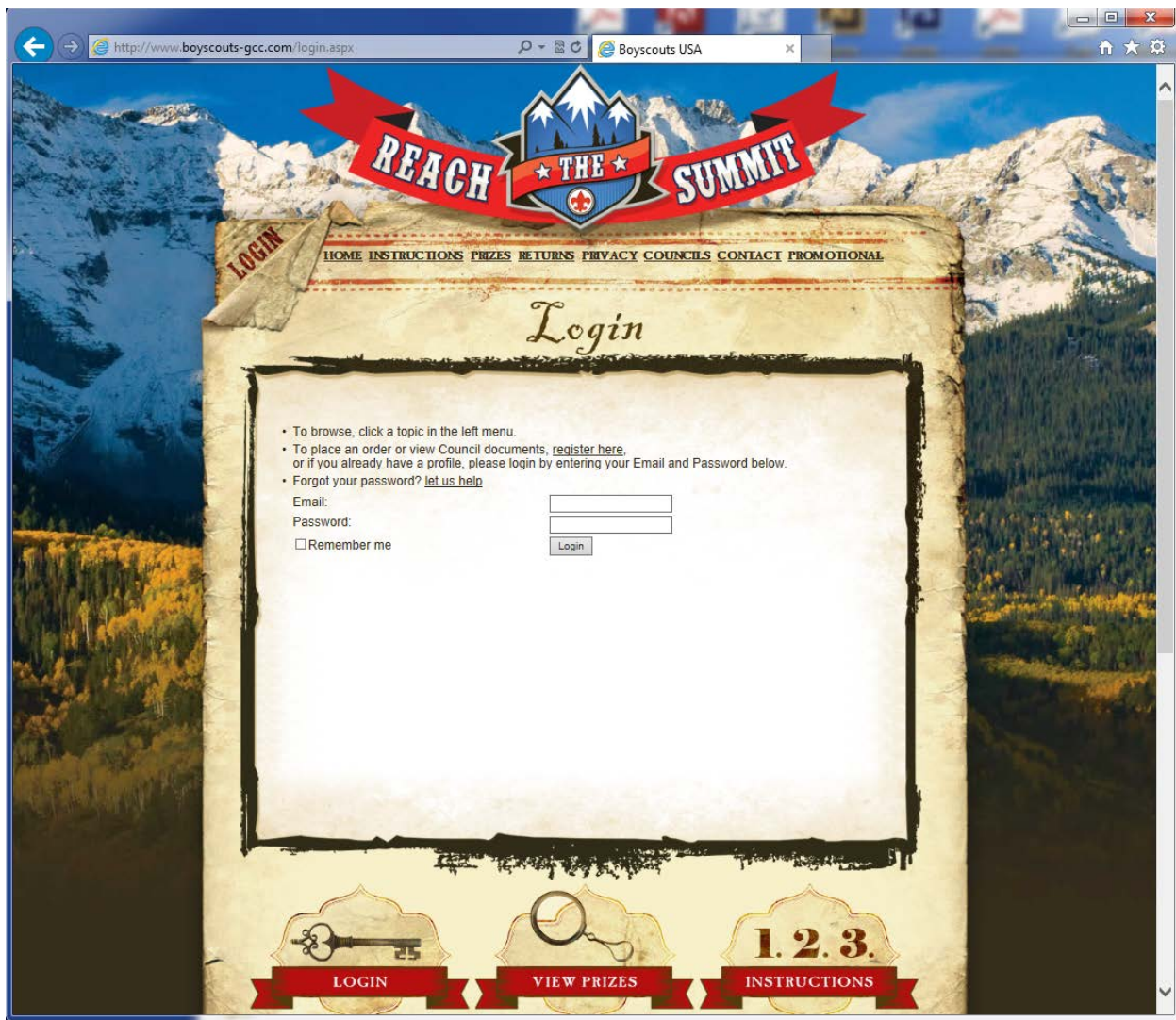
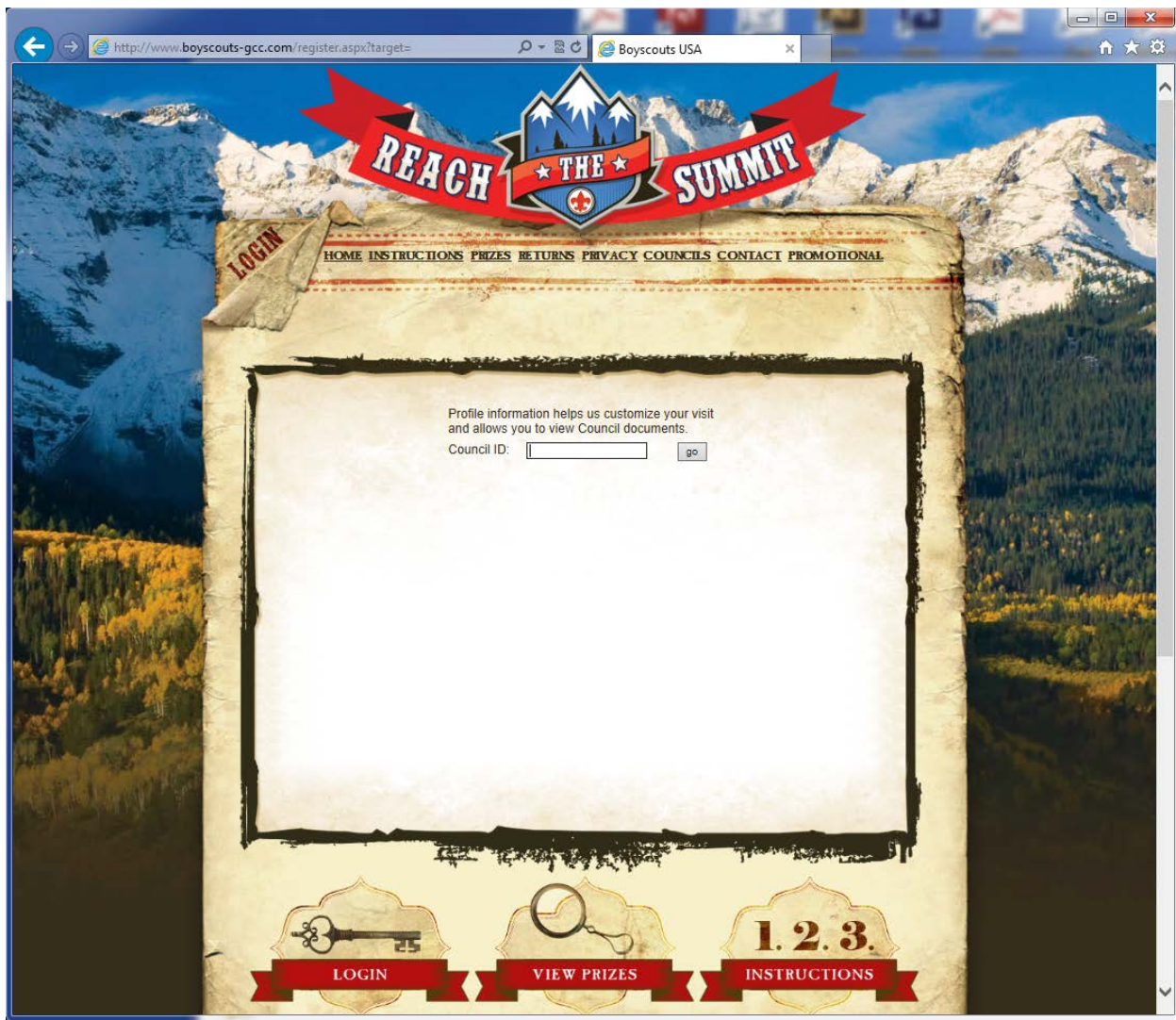




Step 1: Go to www.boyscouts-gcc.com
Click on LOGIN on the bottom left of the screen or upper left corner.



Step 2: If you are already registered, fill in your e-mail address and password, then click Login in the middle of your screen and skip to Step 5
If you are not already a registered user, click on "register here" to create your "Login"



Step 3: Enter your Council ID. This is a code that is unique to each Council. You can obtain this code from your Prize Brochure, Council Office, District Kernel, or by contacting BSACustomerService. Click “go” after keying in your code.

Simon Kenton Council ID: 441SKC

http://www.boyscouts-gcc.com/register.aspx?target=

Boyscouts USA

REACH THE SUMMIT

LOGIN

[HOME](#) [INSTRUCTIONS](#) [PRIZES](#) [RETURNS](#) [PRIVACY](#) [COUNCILS](#) [CONTACT](#) [PROMOTIONAL](#)

Profile information helps us customize your visit and allows you to view Council documents.

Council ID:

Email:

Password:

Confirm password:

First name:

Last name:

Address:

Address 2:

City:

State:

Zip code:

Phone:

Council:

District:

Unit type:

Unit number:

Step 4: Enter the information required and click on “Register”.
This will now take you back to the Welcome Page



Step 5: You are now registered and Logged into the site.

Click on “Prize Program” to view descriptions of the prizes in this year’s program, or click on “Quick Order” to begin placing your order.

BSA Prize Program Unit Prize Order Form

Unit type*

Unit#*

District Name*

[edit this information](#)

Total product sales \$*:

Number of Scouts selling*:

| | | | |
|---|--------------------------|--|--------------------------|
| 00. Popcorn Sale Patch. | <input type="checkbox"/> | 26. Grab Bag G | <input type="checkbox"/> |
| 01. Fill-It-Up Patch | <input type="checkbox"/> | 27. Radio Controlled Tank | <input type="checkbox"/> |
| 01. Lazer Fingers Flashlights | <input type="checkbox"/> | 28. Walkie Talkie Set | <input type="checkbox"/> |
| 02. Compass Zipper Pull wth BSA Logo | <input type="checkbox"/> | 29. Texsport Scouter Anodized Cookware Set | <input type="checkbox"/> |
| 03. Survival Rope Bracelet | <input type="checkbox"/> | 30. Lego Galaxy Vermin Vaporizer | <input type="checkbox"/> |
| 04. Flashlight/Key Ring/Compass | <input type="checkbox"/> | 31. Carrera R/C Car - Fire Racer | <input type="checkbox"/> |
| 05. Mini Dynamo Flashlight and Keyring w/ BSA Branding | <input type="checkbox"/> | 32. Camp Stove | <input type="checkbox"/> |
| 06. Stainless Eating Utensil | <input type="checkbox"/> | 33. LEGO City Fire Station | <input type="checkbox"/> |
| 07. Fire Starter, Steel, and Compass | <input type="checkbox"/> | 34. Carrera Slot Car Track - GT Fever | <input type="checkbox"/> |
| 08. Small Brass & Rosewood Handle Knife w/ BSA Branding | <input type="checkbox"/> | 35. High Sierra Hydration Pack | <input type="checkbox"/> |
| 09. Cap Clip w/ LED Light | <input type="checkbox"/> | 36. LEGO Star Wars The Malevolence | <input type="checkbox"/> |
| 10. Grab Bag C | <input type="checkbox"/> | 37. Eureka Tetragon 3 Tent | <input type="checkbox"/> |
| 11. Flashlight Tool Kit | <input type="checkbox"/> | 38. Elite Fly/Spin Travel Set | <input type="checkbox"/> |
| 12. Rosewood Handle Knife w/ Clip & BSA Branding | <input type="checkbox"/> | 39. LEGO Star Wars Millenium Falcon | <input type="checkbox"/> |
| 13. Belt Clip Watch/Carabiner/Magnifier | <input type="checkbox"/> | 40. Carrera R/C Helicopter - Green Vecto | <input type="checkbox"/> |
| 14. Grab Bag D | <input type="checkbox"/> | 41. Razor Scooter - E100 | <input type="checkbox"/> |
| 15. Telescopic Fishing Rod w/ Reel | <input type="checkbox"/> | 42. Lionel 2-4-2 Lion Chief Remote Control Scout Steam Set | <input type="checkbox"/> |
| 16. Rosewood Multi Tool w/ LED Light and Case | <input type="checkbox"/> | 43. Bresser Dione 60MM Telescope | <input type="checkbox"/> |
| 17. Large Brass & Rosewood Handle Knife w/ BSA Branding | <input type="checkbox"/> | 44. Jambox by Jawbone | <input type="checkbox"/> |
| 18. Grab Bag E | <input type="checkbox"/> | 105. Zing ZX Air Crossbow | <input type="checkbox"/> |
| 19. LEGO City Fire Truck | <input type="checkbox"/> | 201. \$50 Walmart Card | <input type="checkbox"/> |
| 20. Rosewood Multi-Tool w/ Ax & Hammer & Belt Case | <input type="checkbox"/> | 202. \$50 Target Card | <input type="checkbox"/> |
| 21. Radio Controlled Car | <input type="checkbox"/> | 203. Outdoor Adventure Camp Package | <input type="checkbox"/> |
| 22. Grab Bag F | <input type="checkbox"/> | 204. 16GB iPod Nano | <input type="checkbox"/> |
| 23. High Powered Binoculars | <input type="checkbox"/> | | |
| 24. LEGO Creator Highway Speedster | <input type="checkbox"/> | | |
| 25. 126-Piece Tool Set w/ LED Flashlight & Case | <input type="checkbox"/> | | |

[next>>](#)

Step 6:

Double check to see that the Unit Type, Unit #, and District Name are correct.

If incorrect, click on “edit this information”, make changes, and click on submit changes.

Enter the full Product Sales Dollars, and Number of Scouts Selling.

Enter the quantity needed in the white box next to each prize that you need.

When completed, click on “next” at the bottom of the screen.

http://www.boyscouts-gcc.com/quickorder.aspx

Boyscouts USA

REACH THE SUMMIT

LOGOUT

HOME INSTRUCTIONS QUICK ORDER RELEASE REPORT PRIZES RETURNS PRIVACY COUNCILS
PROFILE ORDERS CONTACT PROMOTIONAL

Ship Prizes To:
61800P9996

First name*

Last name*

Address*

Address 2 (apt/suite)

(will NOT ship to PO BOX)

City*

State*

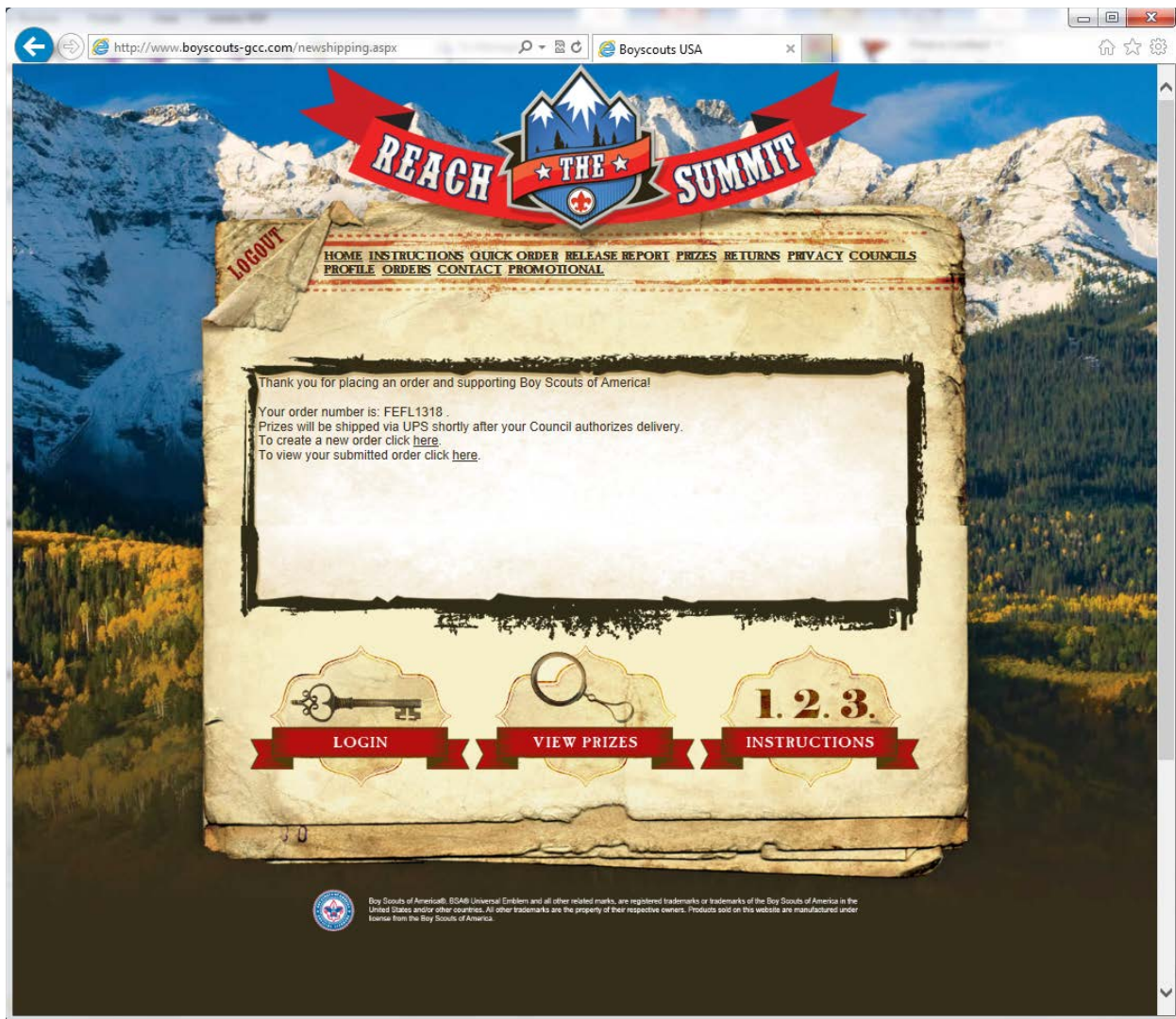
Zip*

Phone*

1. 2. 3.

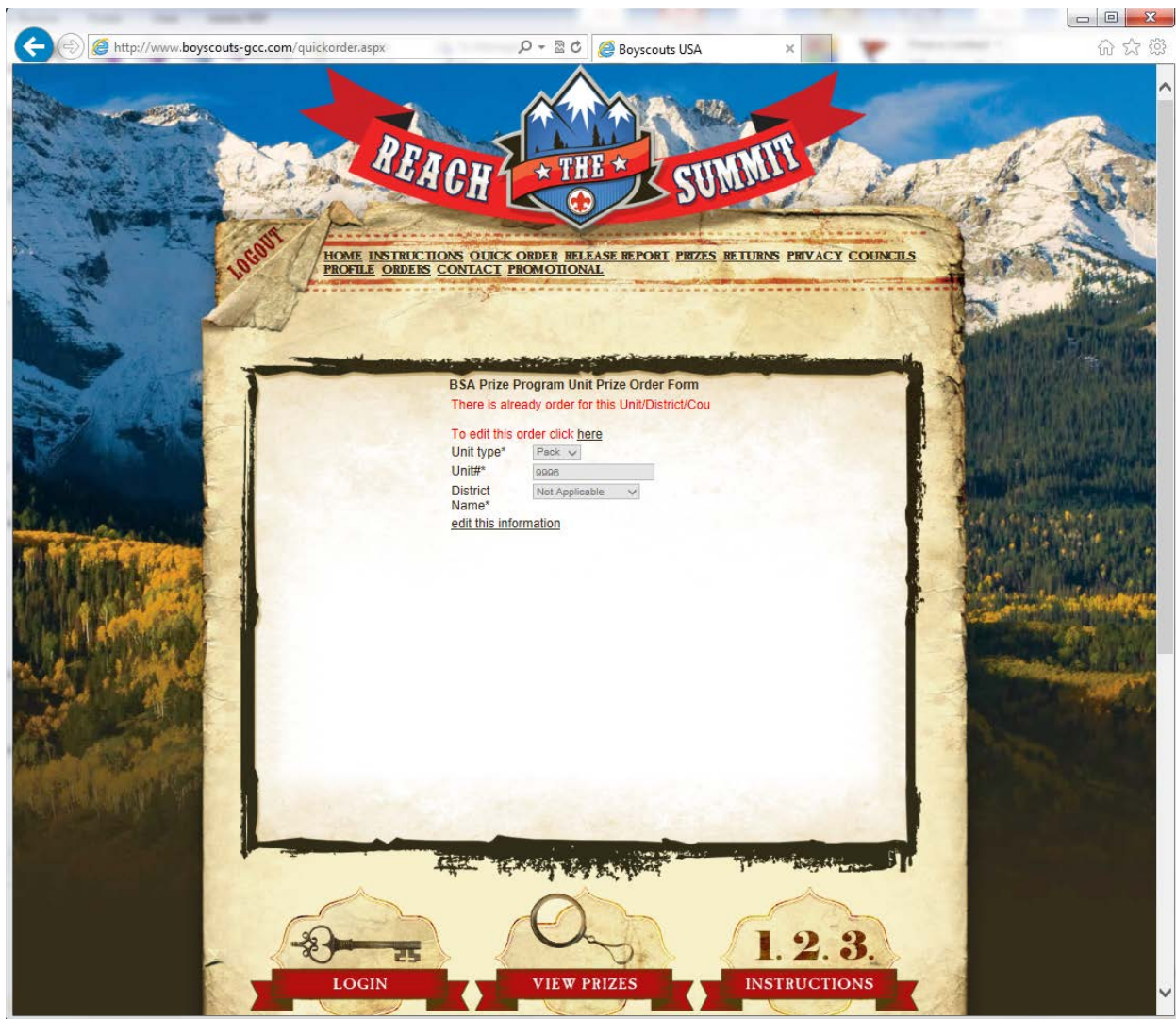
LOGIN VIEW PRIZES INSTRUCTIONS

Step 7: The shipping information will populate from your registration information. Please verify that the information is correct, make corrections if needed. Click on “submit order”.



Step 8: This is an acknowledgement that populates after an order has been entered into the prize ordering website. A leader has a couple of options:

1. View and print your orders as a cross check. This is recommended to do.
 - a. Click on "Order History" and choose the order number to view.
 - b. If you find an error, please proceed to Step 9 – To edit an order.
2. Enter another order. Many of our volunteers have a Pack and Troop that they are placing orders for.
 - a. To do this, be sure to click "edit this information" in Step 9.



If you need to edit your order, follow the instructions below:

Step 9: Click on Quick Order

In red, you see “To edit this order click here”

Click on the word “Here”

Make the necessary changes to your order. You can change any of the information associated with your order.

When completed, click on “update order” at the bottom of the screen.